

Jointly produced by:

WFP-World Food Programme, Nepal

MoAD- Department of Agriculture, Agribusiness Promotion and Marketing Development Directorate (ABPMDD)

FNCCI/AEC-Federation of Nepalese Chamber of Commerce and Industries/Agro Enterprise Centre CIPF-Consumer's Interest Protection Forum







Rice, wheat flour & potato

HIGHLIGHTS

- Retail prices of food commodities monitored in various markets have increased over the past one month which is a result of prolonged bandhs (general strikes) across the country in May 2012.
- The year-on-year (y-o-y) inflation released by Nepal Rastra Bank remained at 7.5 percent in April 2012. The price index of food & beverage increased only by 4.6 percent compared to 17.3 percent in the same period last year.
- A series of bandhs called by various organizations in May 2012 disrupted transport and market operation that caused shortage of foods and essential items, particularly in the hill and mountain markets.

NATIONAL MARKET DEVELOPMENT

Price

Food prices in the markets regularly monitored by MoAD and WFP showed an upward trend over the past one month. The national average price of coarse rice and wheat flour climbed up by 4.1 percent and 1.8 percent to Rs.33.9 and Rs. 34.5 per kilo respectively. The price of black gram and broken lentil increased by 5.0 percent and 1.9 percent to Rs. 112.2 and Rs. 94.5 per kilo respectively. Likewise, the price of soybean oil increased by 6.4 percent to Rs. 142.1 per liter. Prices of red potato and chicken meat increased sharply by 37.1 percent and 13.5 percent to Rs. 32.6 and Rs. 307.5 per kilo respectively. Compared to February 2012, prices showed an upward trend, while compared to May 2011, prices showed a mixed trend.

Price trend in the regional markets is somewhat different than the national trend. The price of coarse rice showed an upward trend in the hill & mountain and Terai markets, while in the major consumer markets, it indicated a declining trend. Compared to May 2011, most prices showed a downward trend in all markets with few exceptions. In the wholesale markets monitored by FNCCI/ AEC in the five large markets (Birtamod, Kathmandu, Butwal, Surkhet and Dhangadhi), most prices showed an upward trend with an exception of coarse rice over the past one month.

The y-o-y inflation published by Nepal Rastra Bank in the latest macroeconomic situation report remained relatively stable at 7.5 percent in April 2012. The index of food & beverage group increased only by 4.6 percent compared to 17.3 percent in the same period last year, while the price index of cereal grains declined by 3.0 percent compared to an increase of 13.4 percent. However, compared to 11.4 percent increase in the same period last year, the price index of transport increased by 17.8 percent in April 2012.

Supply

There were a series of bandhs (general strikes) across the country in May 2012. The effect of bandhs was relatively more severe in the far-west, east and the Terai belt that caused shortage of different food commodities and other essential items such as medicine in the affected markets. As a result, prices of many commodities were sharply increased. According to WFP Field Monitors, prices of fresh vegetables increased by more than 50 percent in the hill and major consumer markets such as Kathmandu and Pokhara, while in the Terai belt, many farmers could not sell their ripening vegetables due to prolonged bandh and road blockade by the protestors. Daily wage labourers were also temporarily lost their jobs during the general strike. However, the situation is getting normal after lifting bandhs by various organizations.

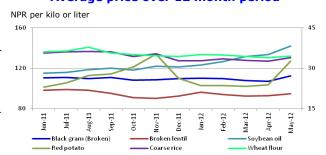
Outlook

Prices of many commodities are likely to remain stable due to the normal supply situation. However, price of lean season commodities such as coarse rice is likely to increase in the next couple of months. Recent rise of petrol price in India will likely increase petrol price in Nepal, thereby contributing to increase transport costs which may further contribute to the rise of food prices.

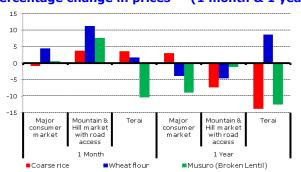
Good harvest of winter crops is likely to improve food security situation. Any delay of monsoon by more than a week than its normal date in Nepal will likely affect the growing maize, especially in the hill & mountain belts.

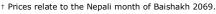
Largest changes in prices of key commodities										
Commodity	Price Rs/kg or liter	% change 1month	Observation							
Potato	32.6	37.1	Sharp decline in supply due to long strikes (bandhs).							
Chicken	307.5	13.5	Sharp decline in supply due to long strikes (bandhs).							

Average price over 12 month period*



Percentage change in prices** (1 month & 1 year)





^{*} Prices are from markets listed on the back of this report, not including 'Hill & Mountain No Road' markets.

^{**} Change in price considers all markets shown in this report

Market	Commodity	Current price (NRS	Change in price (%)*			Average monthly change over			ket	Commodity	Current price (NRS	Change in price (%)*			Average monthly change over		
		per Kg/ Lt.)	1 m	3 m	1 yr		1m 3m	1yr	Market		per Kg/ Lt.)	1 m	3 m	1 yr	1m	3m	1yr
Major	consumer m	arkets								Coarse rice	-	_	_	_	_	-	_
Kathmandu	Coarse rice	36.0	2.9	2.9	5.9	•	>	•		Wheat flour	-	-	-	-	-	-	_
	Wheat flour	36.0	2.9	2.9	0.0	•	>	•		Soybean oil	_	_	_	_	_	_	_
	Soybean oil	133.0	0.0	0.0	14.7				wa Ma	Chicken	_	_	_	_	_	_	_
	Chicken	250.0	4.2	31.6	2.0				irah	Mustard oil	_	_	_	_	_	_	_
	Mustard oil	139.0	3.0	1.5	15.8		-	•	Bhairahawa	Mas (black							
	Mas (black	.00.0	0.0		.0.0			_		gram)	-	-	-	-	-	-	-
	gram)	105.0	0.0	0.0	-8.7	•	>	•		Musuro	-	-	=	-	-	-	-
	Musuro	83.0	0.0	0.0	-12.6					Potato	-	-	-	-	-	-	-
	IVIUSUIO	03.0	0.0	0.0	-12.0				Hill a	nd mountain n							
	Potato	32.0	45.5	33.3	52.4	A	A	A		Coarse rice	30.0	11.1	7.1	-9.1	A		
	Coarse rice	42.0	-4.5	-6.7	0.0	•	>	•	•	Wheat flour Soybean oil	37.0 145.0	0.0 0.0	2.8 7.4	5.7 20.8			•
Pokhara	Wheat flour	35.0	6.1	6.1	-7.9	•	>	•	nta	Chicken	280.0	0.0	16.7	16.7		•	<u> </u>
	Soybean oil	140.0	6.1	12.0	21.7				Dhankuta	Mas (black	120.0	0.0	0.0	0.0			
	Chicken	310.0	0.0	47.6	19.2				à	gram) Musuro	80.0	0.0	0.0	0.0			
Pokt	Mustard oil	160.0	3.2	6.7	15.9		<u> </u>	A		Potato	35.0	16.7	40.0	75.0	A	A	<u> </u>
	Mas (black							_		Coarse rice	33.0	0.0	3.1	-13.2	•	•	•
	gram)	112.0	6.7	6.7	1.8					Wheat flour	40.0	14.3	14.3	-38.5	A	A	•
	Musuro Potato	87.0 32.0	1.2 34.5	2.4 28.0	-5.4 66.7	A	A			Soybean oil	145.0	3.6	3.6	11.5	-	_	
Regio	nal Terai mar		54.5	20.0	50.1				ba	Chicken	280.0	3.7	3.7	0.0			
	Coarse rice	31.0	10.7	1.1	0.0	<u> </u>	—	•	Rolpa	Mas (black							
	Wheat flour	30.0	4.6	4.7	0.0	-				gram)	120.0	0.0	9.1	0.0			
_										Musuro	105.0	10.5	5.0	-19.2	A	•	•
nage	Soybean oil	141.7	1.2	18.1	34.9		A	A		Potato	28.0	12.0	-20.0	-30.0	A	▼	▼
Biratnagar	Chicken	380.0	52.0	111.1	43.4	A	A	A		Coarse rice	35.0	0.0	0.0	0.0	•	•	•
	Mustard oil	163.3	12.6	16.7	25.6	A	A	A		Wheat flour	40.0	14.3	14.3	14.3	A	A	•
	Mas (black	96.7	11.5	-12.1	7.4		•		Sanfebagar	Chicken	280.0	0.0	0.0	12.0	•	•	•
	gram) Musuro	68.3	-6.8	-4.6	-8.9	~	, 			Mustard oil	180.0	12.5	5.9	28.6	A	•	A
	Potato	24.0	71.4	84.6	50.0	A	A	A		Mas (black	130.0	8.3	8.3	8.3			
	Coarse rice	32.0	0.0	10.3	-11.1	•	A	•	S)	gram)	120.0	0.0	0.0	0.0			
	Wheat flour	28.0	-17.6	-6.7	3.7	\blacksquare	>	•		Musuro							•
·=	Soybean oil	148.0	7.2	10.4	25.4	A	A	A		Potato	50.0	66.7	42.9	66.7	_	_	_
Birgunj	Chicken	260.0	8.3	18.2	8.3	A	A	•		Coarse rice	-	-	-	-	-	-	-
ш	Mustard oil	160.0	3.2	10.3	23.1	•	A	A		Wheat flour	-	-	-	-	-	-	-
	Mas (black	04.0	- 4	0.0		_			Jumla	Soybean oil	-	-	=	-	-	-	-
	gram)	94.0	-5.1	-6.0	-4.1	•				Chicken	-	-	-	-	-	-	-
	Musuro	74.0	-1.3	-1.3	-12.9		•		7	Mas (black gram)	-	-	-	-	-	-	-
	Potato	20.0	0.0	42.9	33.3	<u> </u>	A	A	_	Musuro	-	-	-	-	-	-	-
	Coarse rice	-	-	-	-	-	-	-		Potato			<u> </u>				
Ē	Wheat flour	-	-	-	-	-	-	-		Coarse rice	34.0	17.2	6.3	-5.6	A	•	•
Nepalgunj	Soybean oil	_	_	_	_	_	_	_		Wheat flour	36.0	16.1	2.9	0.0	A	•	•
Vepa	Chicken	_	_	_	_	_	_	_		Beans	100.0	0.0	0.0	-16.7	_		V
Z						_	_	_	Bajura	Mas (black						•	•
	Mustard oil Mas (black	=	-	-	-	-	-	=		gram)	120.0	20.0	9.1	14.3	A		
	gram)	-	-	-	-	-	-	-		Musuro	120.0	20.0	9.1	14.3	A	•	•
	Musuro	-	-	-	-	-	-	-		Potato - red	40.0	33.3	33.3	33.3	_	<u> </u>	<u> </u>
	Potato	-		-	-	-	-	-	Marri				55.5	00.0		_	_
	Coarse rice	25.0	0.0	-31.3	-30.6	>	▼	▼	wour	ntain markets v							
Dhangadhi	Wheat flour	26.0	18.2	-18.8	-13.3	A	•	•	Humla	Coarse rice*	40.0	0.0	0.0	0.0			
	Soybean oil	120.0	33.3	0.0	20.0	A	•	A		Wheat flour Soybean oil	220.0 280.0	-8.3 0.0	-8.3 0.0	-4.3 16.7	V		_
	Chicken	250.0	13.6	78.6	0.0	A	A			Beans	100.0	0.0	0.0	0.0	•	•	-
	Mustard oil Mas (black	144.0	-4.0	0.0	10.8	>	•			Mas (black gram)	_	_	_	_	_	_	_
	gram)	120.0	14.3	-12.4	-9.8	A	•	•		Musuro	-	-	-	-	-	_	-
	Musuro	80.0	-23.1	-30.4	-15.8	•	•	▼		Potato	40.0	33.3	33.3	33.3	A	A	A
	Potato	30.0	130.8	100.0	66.7	•	A	A		Coarse rice	90.0	0.0	0.0	-5.3	>	>	•
		50.0	100.0	100.0	JU.1					Wheat flour	130.0 200.0	0.0 0.0	0.0 0.0	18.2			A
Price	e increase	above no	ormal pi	rice fluct	uation				ba	Soybean oil Beans	200.0	0.0	0.0	33.3 33.3			•
	al price flu								Dolpa	Mas (black						-	_
	decrease						for 1	nth ar		gram)	200.0	0.0	0.0	17.6			A
	uation is consi % for 3 month				e is withi tually no		IOI T II)C	ilicii, OF		Musuro Potato	200.0 35.0	0.0 0.0	0.0 -12.5	0.0 -12.5			
thin 10°	, o . o . o o																

Market Watch is produced by WFP Nepal as part of the Nepal Food Security Monitoring System (NeKSAP) in collaboration with the Agri-business Promotion and Marketing Development Directorate, Federation of Nepalese Chambers of Commerce and Industries (FNCCI) and Consumer's Interest Protection Forum. All information product produced by the NeKSAP are available on http://www.sites.google.com/site/nefoodsec. For more information please contact the ox 107, Tel 5260607 ext 2420-5

